Red Pigmented Natural Extract as Potential Organic UV Filter and Its Use in Combination with ZnO as Sunscreen Cream

by Eva Monica

Submission date: 07-May-2021 07:46AM (UTC-0400)

Submission ID: 1580473324 **File name:** B.9.pdf (493.36K)

Word count: 3078

Character count: 15314

Red Pigmented Natural Extract as Potential Organic UV Filter and Its Use in Combination with ZnO as Sunscreen Cream

Eva Monica1*, Leny Yuliati2,3 and Yuyun Yuniati2

¹Department of Pharmacy, Faculty of Science and Technology, Universitas Ma Chung, Villa Puncak Tidar N-01, Malang 65 151, East Java, Indonesia

²Department of Chemistry, Faculty of Science and Technology, Universitas Ma Chung, Villa Puncak Tidar N-01, Malang 65151, East Java, Indonesia

³Ma Chung Research Center for Photosynthetic Pigments, Universitas Ma Chung, Villa Puncak Tidar N-01, Malang 65151, East Java, Indonesia

Keywords: SPF, red pigment; natural extract; organic UV filter; secang, zno, sunscreen.

Abstract:

Sunlight consists of ultraviolet (UV) light and organic Ultraviolet (UV) filters can be found in plants and fruits which have orange-red or pink colors, such as watermelon, tomato, Secang (Caesalpinia sappan), carrot, dragon fruit, faloak (Sterculia quadrifida R.Br), strawberry, papaya, and rosella. Most of these plants contain active compounds such as carotenoids and anthocyanin. Determination of the effectiveness of the extracts as potential sunscreen was carried out by determining the Sun Protecting Factor (SPF) value in vitro by UV spectrophotometry. Maceration technique was used for the extraction process by using ethanol with a ratio of 4:1. Each of dried extract (100 mg) was then mixed well in the ethanol (96%, 50 mL) until all the extract was dissolved and then filtered. The SPF values were determined by the Equation of Mansur. It was observed that all of the red pigmented extracts showed UV protection capabilities, with Secang extract gave the highest SPF value of 18.490. The Secang extract would have good potential to be developed as one of the ingredients in the sunscreen cream. Sunscreen cream combination between Secang extract and ZnO showed good quality and significant SPF value than ZnO and extract Secang sunscreen cream.

1 INTRODUCTION

Indonesia is a country with a tropical climate so that it gets more sunlight intensity than other countries. Sunlight, called ultraviolet (UV) light based on its wavelength, is divided into UVA, UVB and UVC. UVA has the longest wave of 320-400 nm and causes skin cancer in the epidermal layer, UVB with a wavelength of 290-320 nm gives an effect on the epidermis and dermis layer causing the skin to burn and UVC with the shortest wavelength 180-280 nm (Manuaba, 2010). UVC and most of the UVB radiation is absorbed by the ozone layer in the earth's atmosphere, therefore UVA accounts for 95% of UV radiation to the earth's surface which affects the entire organism. UVA is a major cause of skin injury and disease in humans, also indirectly affects DNA/RNA damage (Zhong et al., 2011).

Sunscreens initially developed to prevent sunburn and have evolved to protect against other harmful effects of ultraviolet radiation (UVR), UVB (280-320

nm) typically induces erythema and direct DNA damage via pyrimidine dimer formation, whereas UVA (320-400 nm) is associated with tanning and photo aging. (R, BA and MD, 2011). Sunscreens can absorb at least 85% of the sun's rays at a wavelength of 290-320 nm for UVB but can continue to light at wavelengths of more than 320 nm for UVA (Amnuaikit and Boonme, 2013).

Sunscreen products consist of several chemicals that can absorb UV radiation or commonly called UV filters or UV light retaining. UV filter is an individual compound or mixture that is useful to prevent UV light from passing through it. Based on its function, the active ingredient of sunscreen is divided into two, namely absorbing compound as an absorbent of UVB rays to filter incoming light, for example Octyl dimethyl PABA, Octylmethoxycinnamate, Octocrylene, tinosorb and reflecting compounds which mechanism inhibit the absorption of UVA rays, for example TiO2 and ZnO (Agustin, Oktadefitri and Lucida, 2013). Semiconductor TiO2

is used as an inorganic UV filter for sunscreens. TiO2 is used as a filter on sunscreen because it is widely used as an agent to absorb or spread UV radiation and has many characteristics that can be described, including long-term topical use such as cream, broad spectrum absorption, high photo stability, and low irritation (Ko et al., 2012). In addition, TiO2 has a deficiency if applied to the skin leaving white and opaque marks and inducing free radical formation under light exposure. This is an initial research of sunscreen formulations made by combining organic and inorganic solar filters because inorganic filters can block UVA radiation and most organic filters protect from UVB radiation (Reinosa et al., 2016).

Inorganic filters work by filtering or blocking UV light throughout the UVA and UVB ranges at 290-400 nm waves through absorption, scattering and reflection (Serpone, Dondi and Albini, 2007). While the organic filter in the results of Jacek and Katarzyna's research in 2014(Aret and Pytkowska, 2014) has the property of penetrating the skin, affecting the body's hormones, having photochemical activities and reactions that occur in infected skin.

A study conducted by (Suwarni and Suprijono, 2014) about making creams from natural ingredients using extracts of ant nests with carica fruit (mountain papaya) that these two ingredients can improve the stability of the preparation with the formation of physical characteristics and good SPF values. Another study showed that ethanolic bark extract of Prosopis cineraria which is an excellent source of Prosopis cineraria which is an excellent source as in skin melanin, erythema and sebum contents by the application of the formulation by in vivo method (Mohammad et al., 2018).

Organic UV filters are found in plants and fruits that are orange-red or pink, such as tomatoes, watermelons, dragon fruit, papaya, carrots, rosella, faloak, Secang and strawberries. Most of these plants contain active compounds such as carotenoids and anthocyanins. Carotenoids are known as compounds that have antioxidant activity because they have conjugated double bonds. Carotenoids such as βcarotene or lycopene are efficient antioxidants in binding of oxygen singlet molecules and peroxyl radicals produced during the photo oxidation process (Prasiddha et al., 2016). The anthocyanin group is a natural pigment with a red range that is abundant in flowers, this pigment is able to fight the oxidation process in the body (Zafra-Stone et al., 2007). Natural pigments from several types of plants can disguise and even cover the white marks caused by the use of TiO2 as an inorganic UV filter. In one study entitled Determined by In Vitro Method "Effect of The

Organic and Inorganic Filters on The Sun Protection Factor" shows a synergistic effect when TiO₂ is combined with anisotriazine or PABA octyl dimethyl The combination of ZnO and organic filter also had the same synergistic effect (El-Boury *et al.*, 2007). Therefore, this research was conducted to determine if ZnO has synergistic effect when combine with red pigmented extract plant in enhancing the SPF value.

2 METHODS

Materials used were Ethanol p.a. (Sigma), Ethanol 96%, Watermelon, Tomato, Secang, Carrot, Dragon Fruit, Strawberry, Papapaya, Rosella, and Faloak, ZnO, IKA Rotary Evaporator, Spectrophotometer UV-Vis (Jasco)

Ethanol extraction were obtained from maceration with ratio 1:4 in ethanol 96%. Filtrat was then evaporate using rotary evaporator and dried. Determination of the effectiveness of the potential sunscreen extract was carried out by determining the SPF value in vitro by UV-Vis spectrophotometry. The extracts of each ingredient were weighed as much as 100 mg, 50 ml of 96% ethanol was added and shaken until homogeneous then filtered. Ethanol 96% was used as blank. The absorbance were measured, with wavelengths between 290-320 nm. Then the average absorption (Ar) is set at 5 nm intervals. The results of the absorbance of each concentration are recorded and then the SPF value is calculated by the Equation of Mansur.

$$SPF = CF \sum_{290}^{320} EE(\lambda) I(\lambda) Abs(\lambda)$$
 (1)

CF = Correction Factor (10)

EE(λ) =Erythema Effect Spectrum

 $I(\lambda)$ = Intensity of UV

Abs(λ) = Absorbance of Extract

Whereas $\overline{EE}(\lambda) \times I(\lambda)$ value is a constant (Malsawmtluangi *et al.*, 2013) shown in table 1.

Table 1: $EE(\lambda) \times I(\lambda)$ values in mansur equation (Dutra *et al.*, 2004).

- 35	3	
Wavelength	$EE(\lambda) \times I(\lambda)$	
(nm)		
290	0,0150	
295	0,0817	
300	0,2874	
305	0,3278	
310	0,1864	
315	0,0839	
320	0,0180	

SPF values from different extract by three replications were analysed with ANOVA using R Studio

Table 2: Sunscreen formula with variation of secang extract and ZnO.

Formula	F1	F2	F3
Secang Extract	20%	10%	0%
ZnO	0%	10%	20%
Tween 80	1,95%	1,95%	1,95%
Cetyl Alkohol	5,55%	5,55%	5,55%
TEA	2,5%	2,5%	2,5%
Dimethicone	0,5%	0,5%	0,5%
Spermaceti	6%	6%	6%
Isopropyl	4%	4%	4%
Myristate			
Propilenglikol	23%	23%	23%
Asam Stearat	5%	5%	5%
Aerosil	0,3%	0,3%	0,3%
Asam benzoat	0,1%	0,1%	0,1%
Parfume	0,1%	0,1%	0,1%
Aquadest	31%	31%	31%

3 RESULTS AND DISCUSSION

The results of the statistical analysis showed that extracts from the nine plants differs significantly (Sig. 0.000) between extract groups. As can be seen in Table 3, Secang showed the largest SPF results that were significantly different from all of the herbal groups, which amounted to 18,490. The effectiveness of sunscreen is usually stated with SPF (Sun Protecting Factor) which is a comparison of the UV energy needed to make a minimum of erythema effect on protected and unprotected skin.

Table 3: SPF values of different red pigmented herbal

Herbal Extracts	SPF Value
Watermelon	8.889±0.198
Tomato	5.764±1.062
Secang	18.490±1.116
Carrot	4.933±0.543
Dragon Fruit	5.220±0.713
Faloak	15.842±0.373
Strawberry	14.437±0.215
Papaya	10.221±0.569
Rosella	12.973±0.875

Table 4: Absorbance of watermelon, tomato, secang, carrot, dragon fruit, faloak, strawberry, papaya, and rosella extract.

Wavelength	EE×I			Absorbance		
		Watermelon	Tomato	Secang	Carrot	Dragon Fruit
290	0.015	0.789±0.014	0.568 ± 0.077	1.014±0.06	0.518 ± 0.052	0.557±0.065
295	0.0817	0.869±0.016	0.601±0.095	1.171±0.007	0.534±0.056	0.543±0.069
300	0.2874	0.893±0.017	0.598±0.104	1.290±0.007	0.519±0.056	0.527±0.070
305	0.3278	0.876±0.019	0.572±0.106	1.373±0.008	0.487±0.053	0.510 ± 0.069
310	0.1864	0.945 ± 0.025	0.580±0.118	3.327±0.435	0.485±0.056	0.531 ± 0.077
315	0.0839	0.868 ± 0.026	0.519±0.106	3.027±0.290	0.431 ± 0.051	0.512 ± 0.076
320	0.018	0.736±0.026	0.430±0.082	2.412±0.161	0.358±0.044	0.477±0.072

Table 5: Absorbance of watermelon, tomato, secang, carrot, dragon fruit, faloak, strawberry, papaya, and rosella extract (continued).

Wavelength	EE×I				
		Faloak	Strawberry	Papaya	Rosella
290	0.015	1.138±0.013	0.871 ± 0.009	0.867±0.027	0.912±0.012
295	0.0817	1.287±0.012	0.994 ± 0.013	0.976 ± 0.032	1.046±0.025
300	0.2874	1.390±0.012	1.011 ± 0.019	1.017 ± 0.042	1.128±0.040
305	0.3278	1.451±0.015	0.944 ± 0.022	0.997 ± 0.051	1.173±0.054
310	0.1864	2.071±0.109	0.987 ± 0.028	1.137±0.086	1.665±0.185
315	0.0839	2.029±0.117	0.889 ± 0.026	0.994 ± 0.088	1.760±0.211
320	0.018	1.719±0.092	0.780±0.028	0.829±0.086	1.745±0.205

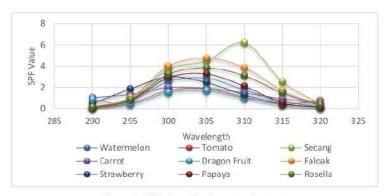


Figure 1: SPF value of various natural extract.

Table 6: Physical quality test of sunscreen cream.

Test	F1	F2	F3
Organoleptic	Semisolid,	Semisolid,	Semisolid,
	Magenta,	Pink,	White,
	Parfume Aroma, Soft	Parfume Aroma, Soft	Parfume Aroma, Sof
	Texture, Homogen	Texture, Homogen	Texture, Homogen
pH	8,01±0,02	8,31±0,01	8,66±0,03
Type of emulsion	Water in Oil	Water in Oil	Water in Oil
Stickiness Ability Test	$3,88\pm0,37$	1,58±0,49	7,5±2,2
SPF Value	19.68 ± 0.024	19.38 ± 0.95	15.83 ± 0.07

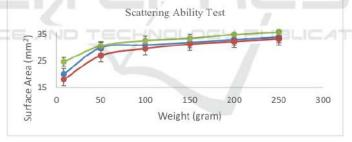


Figure 2: Scattering ability test diagram.

Some herbal extracts have SPF values that do not differ significantly from one another, which are watermelon, strawberry and papaya extract, show a range between 8,889 to 14,437 and another group that are not significant is tomato, carrot and dragon extract with a range of 4,933 to 5,764. It is known that Secang extract has the highest SPF value, this is supported by the red pigment from Secang extract which is more concentrated than the red pigment obtained from other extracts. Secang extract contains Brazilian compounds in which these compounds is the characteristic compound of Secang. Brazilian have several functions and one of them is antioxidants. As

the previous study, it is suggested that plant extracts acted by capturing ROS, thus minimizing erythema and collaborating indirectly to in vivo SPF enhancement (Cristina et al., 2016).

Therefore, Secang extract could potentially formulated as sunscreen and could give synergistically effect of reducing the white effect of inorganic active substances and at the same time has antioxidant benefits for the skin in order to counteract free radicals due to induction of UV light exposure.

4 CONCLUSIONS

SPF is a standard that has been used throughout the world as a measure of the effectiveness of sunscreens. Some of these herbal extracts have SPF capabilities. The SPF value of several herbal extracts which have red pigment with Mansur equation shows the variation in the range between 4.933 to 18.490 and the herbal extract which has the highest SPF value is Secang extract. The Secang extract has the potential to be developed into a natural pigment-based sunscreen preparation formulation or to be combined with an inorganic sunscreen active ingredient ZnO.

ACKNOWLEDGEMENTS

The authors are grateful to the Directorate General of Strengthening Research and Development, Ministry of Research, Technology and Higher Education of the Republic of Indonesia via the Higher Education Excellent Applied Research (PTUPT 2019, 041/SP2H/LT/MULTI/L7/2019.

REFERENCES

- Agustin, R., Oktadefitri, Y. and Lucida, H. (2013)
 'Formulasi Krim Tabir Surya Dari Kombinasi Etil P—
 Metoksisinamat Dengan Katekin', in Prosiding
 Seminar Nasional Perkembangan Terkini Sains
 Farmasi dan Klinik III. Padang.
- Amnuaikit, T. and Boonme, P. (2013) 'Formulation and Characterization of Sunscreen Creams with Synergistic Efficacy on SPF by Combination of UV Filters', Journal of Applied Pharmaceutical Science, 3(8), pp. 1–5. doi: 10.7324/JAPS.2013.3801.
- Arct, J. and Pytkowska, K. (2014) 'Disadvantages of Organic UV Filters', Conference Paper find in https://www.researchgate.net/publication/267651566_ Disadvantages_of_Organic_UV_Filters, (1), pp. 1-5. doi: 10.13140/2.1.1499.2327.
- Cristina, M. et al. (2016) 'In vitro and in vivo evaluation of efficacy and safety of photoprotective formulations containing antioxidant extracts', Revista Brasileira de Farmacognosia. Sociedade Brasileira de Farmacognosia, 26(2), pp. 251–258. doi: 10.1016/j.bjp.2015.11.006.
- El-Boury, S. et al. (2007) 'Effect of the Combination of Organic and Inorganic Filters on the Sun Protection Factor (SPF) Determined by In Vitro Method', International Journal of Pharmaceutics, 340(1–2), pp. 1–5. doi: 10.1016/j.ijpharm.2007.05.047.
- Ko, H. H. et al. (2012) 'Preparation of TiO2 Nanocrystallite Powders Coated with 9 mol% ZnO for Cosmetic Applications in Sunscreens', International Journal of

- Molecular Sciences, 13(2), pp. 1658–1669. doi: 10.3390/ijms13021658.
- Malsawmtluangi, C. et al. (2013) 'Determination of Sun Protection Factor (SPF) number of some aqueous herbal extracts', Journal of Applied Pharmaceutical Science. doi: 10.7324/JAPS.2013.3925.
- Manuaba, T. W. (2010) Panduan Penatalaksanaan Kanker Solid Peraboi 2010. Jakarta: Sagung Seto.
- Mohammad, I. S. et al. (2018) 'Phytocosmeceutical Formulation Development, Characterization and Its In-Vivo Investigations', Biomedicine and Pharmacotheraphy, 107(August), pp. 806–817. doi: 10.1016/j.biopha.2018.08.024.
- Prasiddha, I. J. et al. (2016) 'The Potency of Bioactive Compounds from Com Silk (Zea mays L.) for the Use as a Natural Sunscreen: A Review', Jurnal Pangan dan Agroindustri, 4(1), pp. 40–45.
- R, D., BA, S. and MD, D. R. (2011) 'Sunscreens: An Overview and Update', *Journal of American Dermatology*. American Academy of Dermatology, Inc., 64(4), pp. 748–758. doi: 10.1016/j.jaad.2010.01.005.
- Reinosa, J. J. et al. (2016) 'Enhancement of UV absorption behavior in ZnO-TiO2composites', Boletin de la Sociedad Espanola de Ceramica y Vidrio, 55(2), pp. 55–62. doi: 10.1016/j.bsccv.2016.01.004.
- Serpone, N., Dondi, D. and Albini, A. (2007) 'Inorganic and organic UV filters: Their role and efficacy in sunscreens and suncare products', *Inorganica Chimica Acta*, 360(3), pp. 794–802. doi: 10.1016/j.ica.2005.12.057.
- Suwarni and Suprijono, A. (2014) 'Krim Tabir Surya dari Kombinasi Ekstrak Sarang Semut (Myrmecodia pendens Merr & Perry) dengan Ekstrak Buah Carica (Carica pubescens) sebagai SPF', Jurnal Ilmu Farmasi dan Farmasi Klinik, 11(8), pp. 105–110.
- Zafra-Stone, S. et al. (2007) 'Berry Anthocyanins as Novel Antioxidants in Human Health and Disease Prevention', Molecular Nutrition and Food Research, 51(6), pp. 675–683. doi: 10.1002/mnfr.200700002.
- Zhong, J. L. et al. (2011) 'UVA, UVB and UVC Induce Differential Response Signaling Pathways Converged on the eIF2α Phosphorylation', Photochemistry and Photobiology, 87(5), pp. 1092–1104. doi: 10.1111/j.1751-1097.2011.00963.x.

Red Pigmented Natural Extract as Potential Organic UV Filter and Its Use in Combination with ZnO as Sunscreen Cream

ORIGINALITY REPORT PUBLICATIONS SIMILARITY INDEX **INTERNET SOURCES** STUDENT PAPERS **PRIMARY SOURCES** Divya R. Sambandan, Desiree Ratner. **2**% "Sunscreens: An overview and update", Journal of the American Academy of Dermatology, 2011 Publication www.japsonline.com Internet Source Marline Abdassah, Ratih Aryani, Emma Surachman, Muchtaridi Muchtaridi. "In-vitro Assessment of Effectiveness and Photostability Avobenzone in Cream Formulations by Combination Ethyl Ascorbic acid and alpha Tocopherol Acetate", Journal of Applied Pharmaceutical Science, 2015 Publication

Imran Shair Mohammad, Muhammad Naveed, Shakeel Ijaz, Muhammad Shumzaid et al. "Phytocosmeceutical formulation development, characterization and its in-vivo

1 %

investigations", Biomedicine & Pharmacotherapy, 2018

Publication

Julia Li Zhong, Li Yang, Fenglin Lü, Han Xiao, 5 Ruoqi Xu, Lijuan Wang, Feng Zhu, Yiguo Zhang. "UVA, UVB and UVC Induce Differential Response Signaling Pathways Converged on the eIF2α Phosphorylation", Photochemistry and Photobiology, 2011 **Publication**

1 %

ejournal.mrcpp.machung.ac.id Internet Source

J Rohmah, F E Wulandari, C S Rini. " In Vitro: Sunscreen Activity of Red Lettuce Extract (var. L.) ", IOP Conference Series: Earth and Environmental Science, 2020

1 %

Publication

Maria Cristina P.P. Reis Mansur, Suzana 8 Guimarães Leitão, Cristal Cerqueira-Coutinho, Alane Beatriz Vermelho et al. "In vitro and in vivo evaluation of efficacy and safety of photoprotective formulations containing antioxidant extracts", Revista Brasileira de Farmacognosia, 2016

%

Publication

Thaisa Baccarin, Montserrat Mitjans, David Ramos, Elenara Lemos-Senna, Maria Pilar Vinardell. "Photoprotection by Punica

1 %

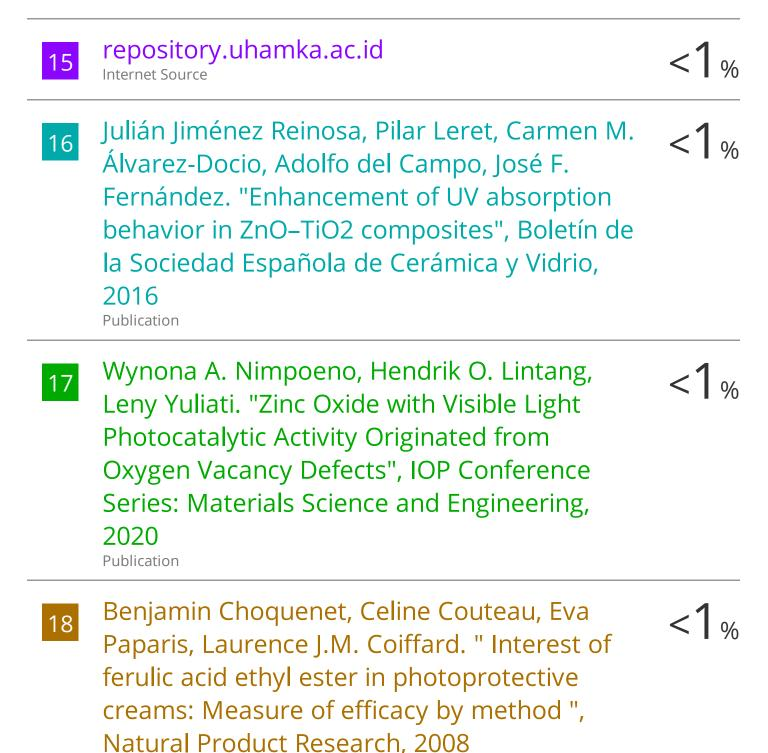
granatum seed oil nanoemulsion entrapping polyphenol-rich ethyl acetate fraction against UVB-induced DNA damage in human keratinocyte (HaCaT) cell line", Journal of Photochemistry and Photobiology B: Biology, 2015

Publication

10	innovareacademics.in Internet Source	1%
11	Yuanyuan Li, Dongjie Yang, Shuo Lu, Xueqing Qiu, Yong Qian, PengWei Li. "Encapsulating TiO in Lignin-Based Colloidal Spheres for High Sunscreen Performance and Weak Photocatalytic Activity ", ACS Sustainable Chemistry & Engineering, 2019 Publication	<1%
12	www.elsevier.es Internet Source	<1%
13	asrjetsjournal.org Internet Source	<1%
14	Ko, Horng-Huey, Hui-Ting Chen, Feng-Ling	<1%

Ko, Horng-Huey, Hui-Ting Chen, Feng-Ling Yen, Wan-Chen Lu, Chih-Wei Kuo, and Moo-Chin Wang. "Preparation of TiO2
Nanocrystallite Powders Coated with 9 mol% ZnO for Cosmetic Applications in Sunscreens", International Journal of Molecular Sciences, 2012.

Publication



Publication

Red Pigmented Natural Extract as Potential Organic UV Filter and Its Use in Combination with ZnO as Sunscreen Cream

GRADEMARK REPORT	
FINAL GRADE	GENERAL COMMENTS
/0	Instructor
7 0	
PAGE 1	
PAGE 2	
PAGE 3	
PAGE 4	
PAGE 5	